



# KT-LED15T8-48GC-850-DX2

T8 LED LAMP

# DESCRIPTION

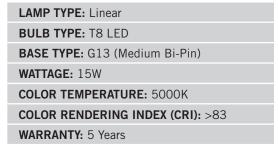
15W T8 LED | 5000K | >83 CRI | High Efficiency | Single or Double-ended Wiring











# PRODUCT FEATURES

- Replacement for Conventional Fluorescent Lamp
- Single or Double-Ended Wiring
- 50,000+ Hour Lifetime
- Approximately 40% More Energy Efficient that Standard F32T8 Lamps
- Environmentally Friendly: No Mercury Used
- Instant Startup
- Frosted Lens Eliminates Pixelation









#### UL Classified

- Operating Temperature: -20°C/-4°F to 45°C/113°F
- Integral Driver (Isolated), Eliminates the Need for External Driver or Ballast
- 110+ Lumens per Watt
- Improved Lamp Durability with Shatterproof Coated Glass
- ETL Sanitation Listed NSF/ANSI Standard 2 Food Equipment

### **OPERATING SPECIFICATIONS**

### **ELECTRICAL CHARACTERISTICS**

Input Voltage	Power Consumption	Power Factor	Input Current
120-277Vac	15W	>0.9	0.16A @ 120V 0.07A @ 277V

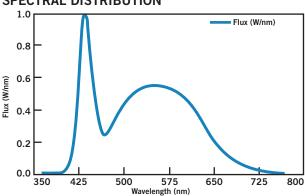
#### **RATED LIFE**

L70 (Hours)	50,000
-------------	--------

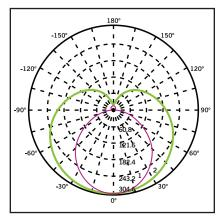
### PHOTOMETRIC CHARACTERISTICS

Color Temperature (CCT)	5000K	
Luminous Flux	1930 lm	
Color Rendering Index (CRI)	>83	
Efficacy	127 lm/W	
Beam Angle	240°	
Visible Light Area	325°	

### SPECTRAL DISTRIBUTION



#### POLAR CANDELA DISTRIBUTION



Maximum Candela = 1248.55 Located at Horizontal Angle = 0, Vertical Angle 0

- 1. Violet Vertical Plane through Horizontal Angles (90-270)
- 2. Green Vertical Plane through Horizontal Angles (0-180)

Keystone Technologies • 1390 Welsh Road, North Wales, PA 19454 • Phone (800) 464-2680 • Fax (888) 966-0556 • www.keystonetech.com



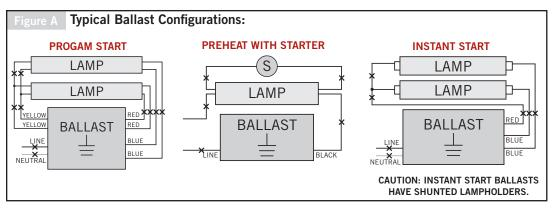


# KT-LED15T8-48GC-850-DX2

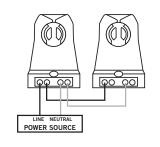
T8 LED LAMP

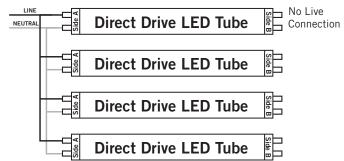
# SINGLE-ENDED WIRING DIAGRAM

1. Cut all existing connections to ballast as shown below and remove ballast. See Figure A for typical ballast configurations. **Note:** Single-ended wiring requires non-shunted lampholders.



2. Re-wire fixture as shown below.







Connect wires directly to these terminals

# CAUTION: For Singleended wiring use only non-shunted lampholders.

For Single-ended wiring, do not install product in a fixture with shunted lampholders (found in all fixtures using instant start ballasts). If the current lampholders are shunted, remove them and replace them with non-shunted lampholders. Make new connections directly to terminals as indicated above.

Keystone can provide any style replacement lampholders. Call us at 800-464-2680.

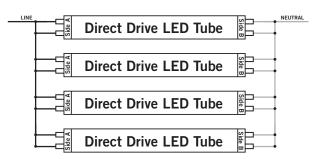
# DOUBLE-ENDED WIRING DIAGRAM

- 1. Cut all existing connections to ballast as shown below and remove ballast. See Figure A above for typical ballast configurations.
- 2. Re-wire fixture as shown below. For Double-ended wiring, use either shunted or nonshunted lampholders.

Note: There should not be any exposed wires at the end of installation.

# Shunted Lampholders Direct Drive LED Tube Direct Drive LED Tube Direct Drive LED Tube Direct Drive LED Tube Direct Drive LED Tube

#### Nonshunted Lampholders








# KT-LED15T8-48GC-850-DX2

T8 LED LAMP

# PHYSICAL CHARACTERISTICS

### LAMP DIMENSIONS



A (Illuminated Length)	44.38"	
B (Body Length)	47.15"	
C (Diameter)	1.10"	

NOMINAL LENGTH: 48" BASE TYPE: G13 (Medium Bi-Pin)

# ORDERING INFORMATION

ORDER CODE	PACKAGING STYLE	PACK QTY.	ITEM STATUS
KT-LED15T8-48GC-850-DX2-CP	Carton Pack (Egg Crate Packaging)	25	Quick Ship
KT-LED15T8-48GC-850-DX2-DP	Distributor Pack (Individual Cartons)	12	Quick Ship

# **CATALOG NUMBER BREAKDOWN**

